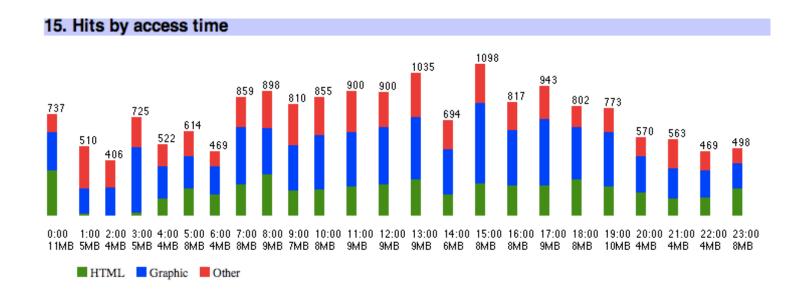
Super Webtrax

Tom Van Vleck



Super Webtrax (SWT)

- Reads a daily log from a web server.
- Produces a web site report in HTML.
 - Multiple report sections (45)
 - Many options

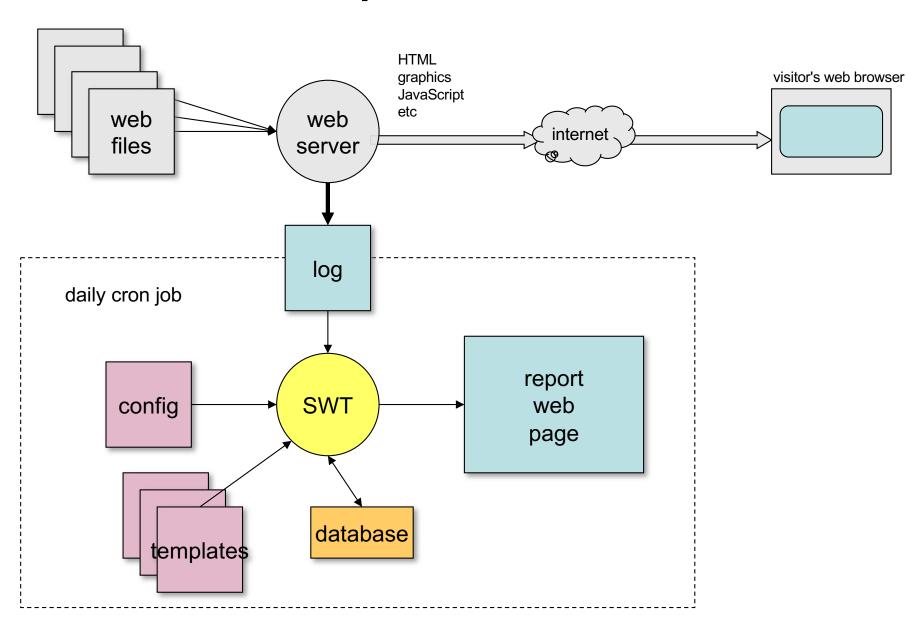
How I Use SWT

- I look at the report every day for
 - Signs of problems with the site or ISP
 - Signs of attacks or misuse
 - Level of traffic and resources
 - Popularity of pages
- Some sections provide more information if I see something interesting.

How SWT Works

- Web servers write a log entry every time they send a file to a user.
- Once a day, SWT loads a web server log into a MySQL database.
- SWT expands templates to produce HTML reports with graphs and tables.
- Many options.

Super Webtrax



What SWT Doesn't Do

- Real time analysis
 - Even if I had real-time log access, I don't have time to pore over them.
- Summaries by week or month
 - I'm not interested in this.
 - Would not be difficult to add.
- Ability to drill down on reports, e.g. show all sessions from a particular referrer
 - Would require interactive queries to the database.
 - Substantial rework of interface.
 - I run queries by hand for rare cases.
 - Queries against more than one day would need a huge database.

Confounding Factors

- SWT Ignores these
 - Can't tell people apart
 - logs only have IP addresses
 - Caching at visitor's browser not logged
 - Other proxy behaviors
 - Web crawlers and site slurpers
 - Misleading info from user
 - Web server load shedding

Requirements

- Analyzes NCSA Combined Format logs
- Uses MySQL 4.1 or later
- Uses Perl and shell scripting
- Uses expandfile (open source)
- Runs on Unix, Linux, or macOS
- Can use free geolocation data from MaxMind

SWT History

- 1995: Webtrax by John Callender
 - Perl, e-mail report
- 1996-2005: Webtrax by THVV
 - Perl
 - HTML report, graphical, multiple sections
 - Java pie charts
- 2006-present: Super Webtrax by THVV
 - Perl, MySQL
 - Faster
 - Uses expandfile
 - Many more report sections, charts, options
 - JavaScript pie charts, multiple chart views

Processing

- Run daily (cron)
- Need not run on web hosting server
- Output can be put on any web location
- One MySQL database for each log stream

Input Logs

- NCSA Combined format
 - Containing referrer and user agent
- Program combinelogs
 - Merge multiple logs, add file prefix
- Program logextractor
 - Extract one day's usage from a running log
 - Look up domain names from IP
 - Look up geographical location from IP

Output Report Structure

- Navigation links at top and bottom
- User supplied preamble and postamble text
 - HTML, can be output of local program
- 48 Report Sections toggle between
 - Short view
 - Long view

When you click the 🛇

Auxiliary Reports

- Last 7 days of important visits
- Input for dashboard report
 - CSV file
- Input for GraphViz
- Others as defined by user, e.g.
 - Most recent error log entries
 - Disk usage summary and delta

SWT Report Sections (1)

- Bar chart: Month Summary
 - Highest numbers red, lowest blue

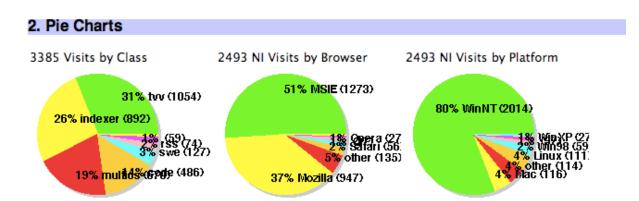
1. Month Summary: 2124869 hits, 28715 MB since 2006-05-03 00:02:08

Super Webtrax version 11 2006-08-24 10:04

From		То	Visits	Mb	Hits	Pages	■ HTML ■ Graphic ■ Other
2006-09-18 00:01	Mon	2006-09-19 00:00	3385	182	16628	4654	
2006-09-17 00:01	Sun	2006-09-18 00:00	2671	198	12281	3945	
2006-09-16 00:01	Sat	2006-09-17 00:00	2423	161	11366	3671	
2006-09-15 00:01	Fri	2006-09-16 00:01	2980	158	12948	3524	
2006-09-14 00:01	Thu	2006-09-15 00:00	3168	214	17221	4629	
2006-09-13 00:01	Wed	2006-09-14 00:01	3033	176	15405	3939	
2006-09-12 00:01	Tue	2006-09-13 00:00	2969	173	15278	3789	
2006-09-11 00:01	Mon	2006-09-12 00:00	2888	205	15436	4305	
2006-09-10 00:01	Sun	2006-09-11 00:00	2347	132	11315	3458	
2006-09-09 00:01	Sat	2006-09-10 00:00	2176	165	12071	5017	
2006-09-08 00:01	Fri	2006-09-09 00:00	2469	249	14197	4451	
2006-09-07 00:01	Thu	2006-09-08 00:00	2803	189	15003	4414	
2006-09-06 00:01	Wed	2006-09-06 23:59	2802	196	14223	4273	
2006-09-05 00:02	Tue	2006-09-06 00:00	2933	164	14723	3513	
2006-09-04 00:01	Mon	2006-09-05 00:00	2683	199	14143	4477	
2006-09-03 00:01	Sun	2006-09-04 00:00	2246	129	10653	3024	
2006-09-02 00:01	Sat	2006-09-03 00:00	2194	372	11452	5402	
2006-09-01 00:01	Fri	2006-09-02 00:00	2654	258	14535	4844	
2006-08-31 00:01	Thu	2006-09-01 00:00	2881	328	16866	5645	
2006-08-30 00:01	Wed	2006-08-31 00:00	2859	171	15011	3904	
2006-08-29 00:01	Tue	2006-08-30 00:01	3124	211	17912	5348	
2006-08-28 00:01	Mon	2006-08-29 00:01	2986	181	16308	4429	
2006-08-27 00:01	Sun	2006-08-28 00:00	2316	157	12912	4265	
2006-08-26 00:01	Sat	2006-08-27 00:00	2256	143	10768	3723	
2006-08-25 00:02	Fri	2006-08-26 00:01	2749	193	14690	4543	
2006-08-24 00:01	Thu	2006-08-25 00:00	2877	238	18143	5046	
2006-08-23 00:01	Wed	2006-08-24 00:01	2839	190	15334	4625	
2006-08-22 00:01	Tue	2006-08-23 00:00	2720	216	14766	4907	
2006-08-21 00:01	Mon	2006-08-22 00:00	3043	198	15860	5025	
2006-08-20 00:05	Sun	2006-08-21 00:00	2126	240	11564	4991	
2006-08-19 00:01	Sat	2006-08-20 00:00	2114	198	11293	4669	
31 days		Avg	2700	199	14203	4401	

Report Sections (2)

- Pie Charts (70 possible, 5 shown in short view)
 - Hits by File Type
 - MB by File Type
 - Hits by TLD
 - Visits by TLD
 - MB by TLD
 - Visits by Hit Source
 - Visits by Class
 - Visits by Browser excluding indexers
 - Visits by Platform excluding indexers
 - Visits by Continent excluding indexers



Report Sections (3)

- Table: Analysis
 - Totals showing Hits, Visits, MB for various categories
- Bar chart: HTML pages
- Bar chart: Graphic files
- Bar chart: CSS files
- Bar chart: Flash files
- Bar chart: Files Downloaded
- Bar chart: Sound files
- Bar chart: XML files
- Bar chart: Java Class files
- Bar chart: Source files
- Bar chart: Other files
- List: Files not found

You can turn reports off if you don't need them.

Report Sections (4)

- Bar chart: Forbidden transactions
- Bar chart: Illegal referrers
- Vertical Bar chart: Hits by access time
- Bar chart: Visits by duration
- Bar chart: Visits by number of hits
- Bar chart: Visits by number of page views
- Bar chart: Visits by Top-level Domain
- Bar chart: Visits by Domain
- Bar chart: Visits by Second level Domain
- Bar chart: Visits by Third level Domain
- Bar chart: Visits by Authenticated User

Report Sections (5)

- Bar chart: Visits by Class
- Bar chart: Visits by Browser
- Bar chart: Hits by Query
- Bar chart: Visits by Search Engine
- Bar chart: Files crawled by Google
- Bar chart: Hits by Referrer
- Bar chart: Number of Hits by file size
- Bar chart: Hits by Local Query
- Bar chart: Repeated hits by Domain
- Bar chart: Attacks on the site (CGI Attacks, Hack Probes, Excess use)
- Bar chart: Transactions by server return code
- Bar chart: Transactions by protocol verb

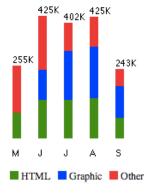
Report Sections (6)

- Visit Detail Report chronological list of files accessed by each visit
 - Time
 - Visitor's domain (new domains in blue) (IP translated to domain and location)
 - pages (colored depending on filename) (graphics, .css, .js etc are not shown)
 - Query used to find page (green)
 - Time between pages
 - Total hits and KB, Browser ID
 - Visit class (user defined)
 - Authentication ID; authenticated sessions highlighted in yellow
- User defines which visits are "interesting." Short view has interesting visits.
- 11:52 201-016-239-042.static.ctbctelecom.com.br -- index.html 0:21, services.html 0:17, index.html [13, 57 KB, MSIE 6.0; Windows NT 5.1] {techtalk}
- 11:53 adsl-dyn84.91-127-243.t-com.sk -- thvv/threeq.html (images.google.sk: comix) [4, 43 KB, Firefox; Windows NT 5.1] {thvv}
- 12:04 209.212.4.130[us] -- thvv/private/computer-advice.html (webmailbb.juno: folder=Inbox&msgNum=00000A00:0017cVMs000027bN&bl) [5, 53 KB, MSIE 7.0; Windows NT 5.1] {thvv:hths}

Report Sections (7)

- Bar chart: Cumulative Non-search Hits by Referrer
- Bar chart: Cumulative Hits by Query
- Bar chart: Cumulative hits by domain
- Bar chart: Domains by days since last visit
- Bar chart: Cumulative hits on HTML Pages
- Vertical Bar chart: Hits by month, last 12 months
- Bar chart: Hits by year





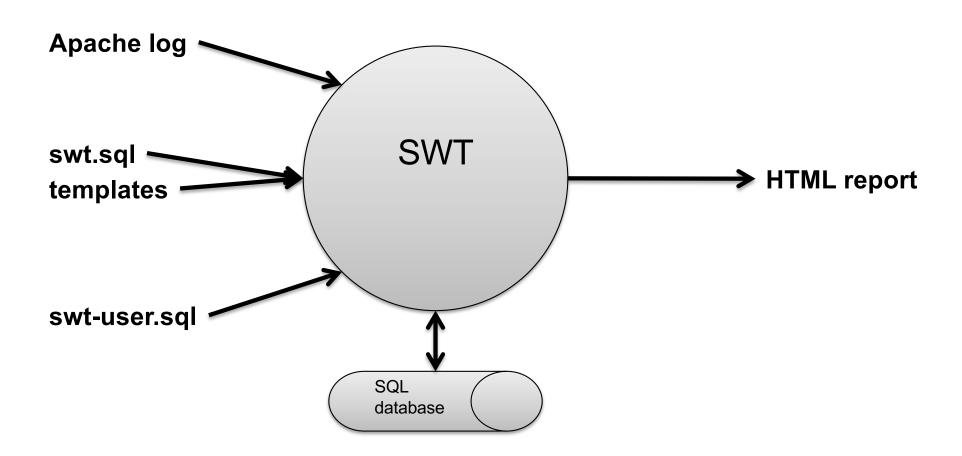
SWT Installation

- Assumes Unix skills
- Install MySQL, create database
- Install Perl and extensions
- Install Super Webtrax
- Run "configure"
 - Answer questions
 - Can re-run
- Run "install"

Extensibility

- How to create a new report
 - Define SQL queries
 - Create new template file
 - Define parameters
- Add configuration values to swt user.sql
- Add to swt: sectionrep myreport
- Template in HTMX
 - Fetches the queries
 - Sets up headings
 - Executes the queries generating HTML lines
 - Generates short and long report panes
- Example: Funnel Report
 - for an electronic commerce client
 - summarized when visitors exited shopping sessions

Data flow



Perl programs

- logvisits.pl
 - Reads Apache log
 - Writes log2db.sql which creates hits table
- visitdata.pl
 - reads hits table
 - writes visits.sql which creates visits table
- wordlist.pl
- expandfile
 - expands templates, reads database, writes reports
- printvisitdetail.pl
 - reads hits x visits, generates report section